

DOGON | GROUP

PROPERTIES

STATION HOUSE

MARKETING PLANS



HEAD OFFICE **021 433 2580**

dogongroup.com

A visionary company with decades of experience



COMPANY PARTICULARS

Established in 2002, Dogon Group Properties has proven to be a true real estate success story. The Dogon name has become synonymous with the proficient and effective marketing and selling of premium grade properties in Cape Town and particularly the sought-after Atlantic Seaboard. Dogon Group currently have offices in high profile positions in Sea Point and Southern Suburbs.

Dogon Group Properties prides itself on its unique and focused approach to marketing and sales, providing a comprehensive and tailored solution to ensure that sales occur at the optimum price within a compressed space of time. The company utilizes an evolved and distinctive sales force of highly adept and skilled sales agents who are selected for their extensive experience, professionalism and successful track records.

Headed by Managing Director Alexa Horne, Dogon Group has a dedicated in-house marketing department ensuring that focused and specialized marketing strategies are implemented. The powerful proprietary Dogon Group database combined with its eyecatching and prominent advertising, both in print and digital media, together with our visible network of sales offices support our strong performance on the Western Cape's Atlantic Seaboard, Southern Suburbs, Western Seaboard and surrounding areas.

DOGON GROUP PROPERTIES (PTY) LTD REGISTRATION NO: 2002/020365/07 REGISTERED WITH THE PPRA - FFC NO. F 110941 ALEXA HORNE (MANAGING DIRECTOR) P O BOX 605 SEA POINT 8060 THE KINGS, 101 REGENT ROAD SEA POINT, SOUTH AFRICA TEL +27 21 433 2580 FAX +27 21 433 2781

SALES AGENTS



LESLEY RENSBURG
061 439 8225
lesley@dogongroup.com
Registered with the PPRA - Full Status Agent - FFC No. 1152541



LEAH SLEIGH
082 608 3388
leah@dogongroup.com
Registered with the PPRA - Full Status Agent - FFC No. 1198017

HEAD OFFICE 021 433 2580

dogongroup.com




BOUTIQUE HOTEL









INTERNAL AREA 390° | EXTERNAL AREA 80° | TOTAL AREA 470° INTERNAL AREA 360° | EXTERNAL AREA 80° | TOTAL AREA 430° INTERNAL AREA 380° | EXTERNAL AREA 370° INTERNAL AREA 380° | EXTERNAL AREA 370° INTERNAL AREA 380° | EXTERNAL AREA 90° | TOTAL AREA 470° INTERNAL AREA 380° | EXTERNAL AREA 90° | TOTAL AREA 330° INTERNAL AREA 240° | EXTERNAL AREA 50° | TOTAL AREA 330° INTERNAL AREA 240° | EXTERNAL AREA 90° | TOTAL AREA 310° INTERNAL AREA 310° | EXTERNAL AREA 200° INTAL AREA 310° INTERNAL AREA 30° | TOTAL AREA 310° INTERNAL AREA 30° | TOTAL AREA 310° INTERNAL AREA 260° | TOTAL AREA 310° INTERNAL AREA 30° | TOTAL AREA 310° INTERNAL AREA 260° | TOTAL AREA 310° INTERNAL AREA 30° | TOTAL AREA 30° | TOTAL


FLOOR PLANS
283













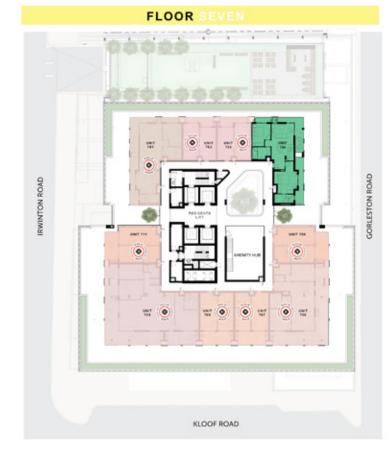








INTERNAL AREA 79m' | EXTERNAL AREA 14m'| TOTAL AREA 93m'





TYPE 3A | 1 860

TYPE 38 | STUDIO

TYPE IC | STUDIO

TYPE 7 | STUDIO

TYPE 8 | 1 8ED

TYPE 9 | 1 BED

TYPE 10 | 2 8ED

TYPE 18AL 3 SED

TYPE 188 3 BED

TYPE 18C| 3 8ED

TYPE 19 | 2 BED

TYPE 20 | 3 BED

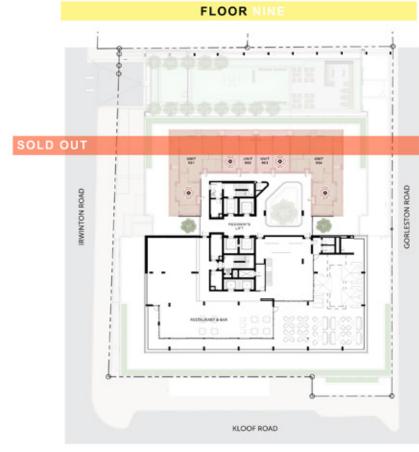
TYPE 21 | 3 BED

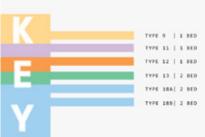
TYPE 22 | 2 BED









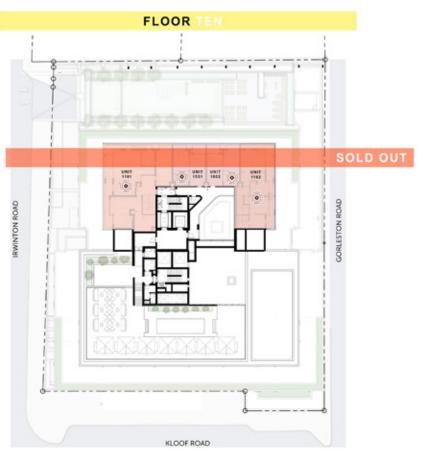


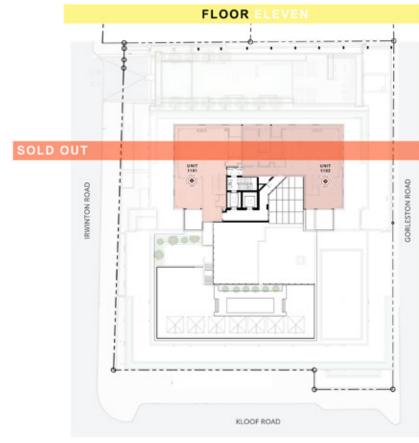
INTERNAL AREA 43m' | EXTERNAL AREA 15m' | TOTAL AREA 53m' INTERNAL AREA 36m' | EXTERNAL AREA 8m' | TOTAL AREA 46m' INTERNAL AREA 46m' | EXTERNAL AREA 16m' | TOTAL AREA 48m' INTERNAL AREA 81m' | EXTERNAL AREA 31m' | TOTAL AREA 12m' INTERNAL AREA 134m' | EXTERNAL AREA 53m' | TOTAL AREA 297m' INTERNAL AREA 136m' | EXTERNAL AREA 53m' | TOTAL AREA 207m'

FLOOR PLANS
8 & 9























INTERNAL AREA 39m' | EXTERNAL AREA 8m' | TOTAL AREA 47m'
INTERNAL AREA 35m' | EXTERNAL AREA 8m' | TOTAL AREA 47m'
INTERNAL AREA 38m' | EXTERNAL AREA 37m' | TOTAL AREA 47m'
INTERNAL AREA 38m' | EXTERNAL AREA 9m' | TOTAL AREA 47m'
INTERNAL AREA 27m' | EXTERNAL AREA 9m' | TOTAL AREA 33m'
INTERNAL AREA 27m' | EXTERNAL AREA 5m' | TOTAL AREA 33m'
INTERNAL AREA 24m' | EXTERNAL AREA 5m' | TOTAL AREA 39m'
INTERNAL AREA 24m' | EXTERNAL AREA 9m' | TOTAL AREA 31m'
INTERNAL AREA 24m' | EXTERNAL AREA 9m' | TOTAL AREA 31m'
INTERNAL AREA 24m' | EXTERNAL AREA 9m' | TOTAL AREA 31m'
INTERNAL AREA 26m' | EXTERNAL AREA 9m' | TOTAL AREA 31m'

